

Diversity in older age - Disability

Older disabled people

Background: the meaning and prevalence of disability in older age

The ability or difficulty experienced in performing Activities of Daily Living (ADLs) are widely used as a measure of disability for older people covering personal care such as being able to bathe, dress, mobility and toileting. Instrumental Activities of Daily Living (IADL) relate to domestic tasks such as shopping, cooking and housework, and in some cases using the telephone and managing money.

Disability, measured as Limitations on Activities of Daily Living (LADL), affects 40% of older people aged 60, and 75% of those aged 80 and above. The disability is severe for 20% of older people aged 60 and 50% of those aged 80 and above. ¹

Many different scales have been developed to measure ADLs and these have been used in surveys, reflecting different approaches to defining and measuring disability.² They share a focus on risk and deficit rather than aspirations and desired outcomes.

The Equality Act 2010 sets out the legal framework within which disabled people have recognised rights. In the Equality Act a person has a disability if they have a physical or mental impairment which has a substantial and long-term adverse effect on their ability to carry out normal day-to-day activities. 'Long-term' means that the effect of the impairment has lasted or is expected to last for 12 months or more.

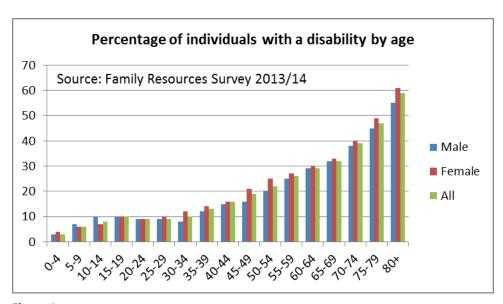


Figure 1

¹ Banks et al, (2010). Financial circumstances, health and well-being of the older population in England. The 2008 English Longitudinal Study of Ageing. London: IFS.

² Jagger C, et al (2009) Calibrating disability measures across British national surveys, MAP2030



A wide variation exists in estimates of the numbers of disabled adults in Great Britain, often depending on the definition of 'disability' used. In all cases, the prevalence of disability rises with age. The Family Resources Survey estimates that around 7% of children are disabled, compared to 16% of working age adults and 42% of adults over State Pension age.³

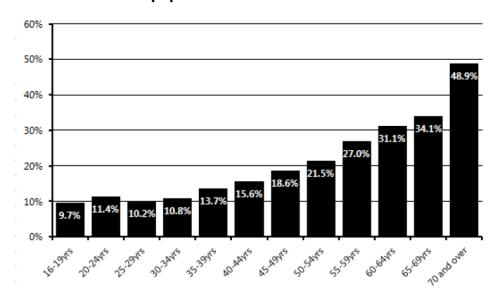
Using FRS measures, in 2013/14, at age 60-64 a little under 30% of older adults have a disability but this doubles to around 60% for those aged 80 and over [Figure 1].

For the related issue of 'frailty', a 2014 study from the English Longitudinal Study of Ageing (ELSA) found the overall weighted prevalence of frailty for those aged 60 and above was 14% with the prevalence increasing with age from 6.5% for those aged 60–69 years to 65% for those aged 90 or over. Frailty occurs more frequently in women than in men (16% versus 12%). Mobility difficulties are very common with 93% of frail individuals having such difficulties versus 58% of the non-frail individuals.⁴

For older people with a disability, there is a significant difference in work and life experience between disabled people who have grown older with their disability and older people who have become disabled in older age.

The great majority (79%) of disabled people over State Pension age reported that they acquired their impairment after the age of 50.⁵

Equality Act core disabled people as a proportion of the population of Great Britain



Source: TUC analysis of Labour Force Survey Q3 2014

Figure 2

³ DWP (2015) Family Resources Survey 2013-14

⁴ Gale C R, Cooper C and Sayer A A (2015) *Prevalence of frailty and disability: findings from the English Longitudinal Study of Ageing*, Age and Ageing (44) 162-165

⁵ DWP (2014) Fuller Working Lives – Background evidence



A 2012 international study of more than 63,000 older individuals, using the World Health Survey 2002-2004, determined that, worldwide, older women are more likely to be disabled than older men. This is not just because women live longer. Within any older age group, overall internationally, women are much more likely to be disabled than men. The likelihood of disability is also inversely related to wealth and educational achievement, but the difference between men and women internationally is so great that a woman in the highest wealth quintile is more likely to be disabled than a man in the second lowest wealth quintile, and a woman who has completed education to college level or above is more likely to be disabled than a man with no formal education. ^{6,7} In the UK the difference is not so great, but women are still more likely to be disabled than men at all ages above age 25, with the difference being most noticeable at ages 45-55 and age 75 and above [Figure 1].

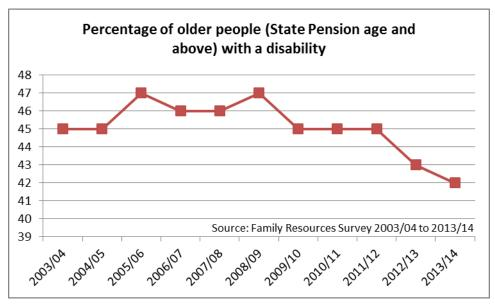


Figure 3

Despite increased longevity and an increase in State Pension Age, both causing an increase in the average age of those above State Pension Age, the proportion of older people above State Pension Age with a disability appears to have been falling [Figure 3]. This may however be a result, at least in part, of a change in the FRS survey question in 2013/14.

The predominant form of disability in older age is a problem with mobility [Figure 4].

Disability and employment in older age

The Labour Force Survey Household Dataset for the fourth quarter of 2015 [Figure 5] shows that, at all ages from age 16 up to state pension age, disabled people are less likely to be in employment than non-disabled people, although the gap narrows from age 55 onwards. This is likely to have an

⁶ Hosseinpoor et al (2012) *Social determinants of sex difference in disability among older adults*, International Journal for Equity in Health, 11:52

⁷ Wheaton F V and Crimmins E M (2016) *Female disability disadvantage: a global perspective on sex differences in physical function and disability*, Ageing and Society, vol 36, no 6



effect on pension provision and both income and wealth in older age for people with a long-term disability.

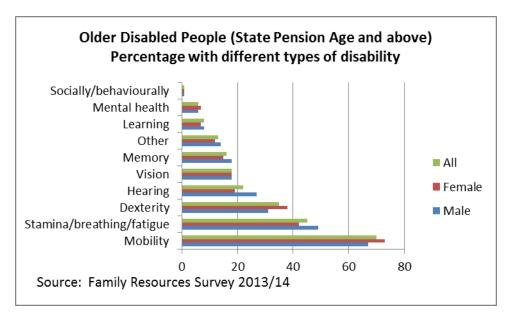


Figure 4

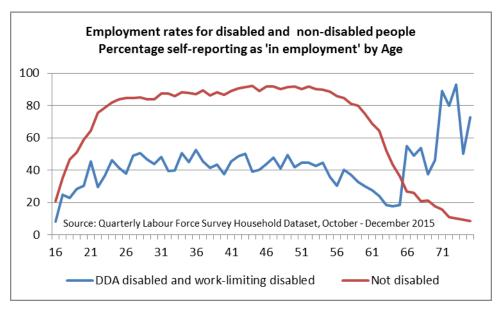


Figure 5

Above state pension age, disabled people are more likely to self-report as being in employment than non-disabled people. [Figure 5] This may reflect an economic need for continued employment, or be an anomaly thrown up by the self-reporting and interpretation of 'employed' and/or the smaller numbers involved.

According to Labour Force Survey figures for the period to 2012, the employment gap has been narrowing. In 2012, 46.3% of working-age disabled people were in employment compared to 76.4%



of working-age non-disabled people, a 30.1 percentage point gap between disabled and non-disabled people, representing over 2 million people. However, this gap reduced by 10 percentage points over the period 1998-2012 and remained stable after 2010, despite the economic climate⁸.

Employment rates for older (aged 50 and over) disabled people have increased from 34.9 percent (900 thousand) in 2001 to 41.0 percent (1.4 million people employed) in 2012 and have increased slightly faster than for older non-disabled people which show an increase from 71.6 percent (5.3 million people employed) to 77.1 percent (5.9 million people employed, however, an older disabled person, below state pension age, is still considerably less likely than an older non-disabled person to be employed with the employment rate gap standing at 36 percentage points in 2012.⁹

By far the largest proportion (36 percent) of over 50s who stay in employment after acquiring a disability are in the public administration, education and health.

Ill health and disability consistently emerge as the most significant drivers of unplanned early labour market exit. They are often the sole reasons for people stopping work but are also associated with other reasons such as redundancy, a change in role or work itself, reduced job satisfaction, financial security or caring responsibilities.⁵

Trends in worklessness for people aged 50-SPa

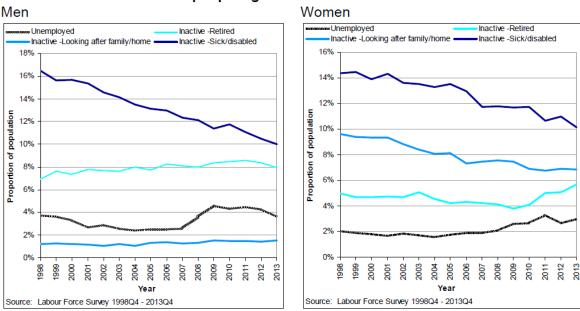


Figure 6 Source: DWP (2014) Fuller Working Lives – Background evidence

A 2013 survey of working age benefit claimants¹⁰ found that, for those aged 55 and over, although nearly all (97%) said they had a health problems or disability expected to last for more than a year, only 62% considered themselves as disabled all of the time with a further 23% considering themselves as disabled some of the time.

⁸ https://www.gov.uk/government/publications/disability-facts-and-figures/disability-facts-and-figures

⁹ DWP (2013) Fulfilling Potential: Building a deeper understanding of disability in the UK today

¹⁰ Department for Work and Pensions (2013) A survey of disabled working age benefit claimants



For these older benefit claimants of 'working age' the principal perceived barriers to work were 'difficulties in using facilities/equipment' and 'lack of job opportunities', while the main things that would help them into work were perceived to be 'more support to manage your health condition' and 'more incentives for employers to employ people with disabilities / health conditions'. [Table 1]

Income and wealth, pensions and benefits

Older people with a disability, in the UK, may be eligible to receive one of two non means-tested benefits. Those under the age of 65, or who are over 65 but first made a claim when under the age of 65, may be entitled to receive 'Personal Independence Payments', which replace 'Disabled Living Allowance'. Those who become disabled or first make a claim after the age of 65 may be entitled to 'Attendance Allowance'. It has been argued that this arbitrary age based cut-off in benefit entitlement for older disabled people may be age discriminatory. ¹¹ In addition, someone caring for a disabled person for more than 35 hours per week, may be entitled to Carers Allowance.

Table 1: Aids and barriers to employment - Benefit claimants aged 55+

What would help you to look for/find work/ or work more hours?*	%	Perceived barriers to seeking work, finding work, or working more hours*	%
More support to manage your health condition	36	Difficulty using facilities/equipment	30
More incentives for employers to employ people with disabilities / health conditions	34	Lack of job opportunities	28
Specialist support to help people with disabilities / health conditions find work	31	Difficulty with transport	23
Modified hours/days/ reduced work hours or modified duties	30	Attitudes of employers	23
Financial support to move into work	20	Lack of confidence or motivation to find work	22
Work placement/work experience	9	Lack of help or assistance	19
Changes to your work area or work equipment	8	Lack of qualifications/experience/skills	18
A job coach or personal assistant	6	Lack of special aids or equipment	13
Stronger requirements to look for work	2	Affects receipt of benefits	12
		Family or caring responsibilities	6
*Excluding 'Other' and 'None of these'			

Source: Department for Work and Pensions (2013) A survey of disabled working age benefit claimants

¹¹ Clark et al (2009) *Ageism and age discrimination in social care in the United Kingdom*, Centre for Policy on Ageing



A direct comparison of the incomes of disabled and non-disabled older people can be misleading as older disabled people have additional needs and consequently, additional costs. ¹²

Older people above the median disability level require an extra £99 per week, at 2007 prices, on average to reach the standard of living of an otherwise similar person at the median. Additional costs faced by older people in the highest decile of disability average £180 per week.¹³, 14

Any move to abolish AA/PIP/DLA would have a large impact on the poorer part of the older population. 12,14

Although it might be assumed that the presence of a long-term disability throughout life will have a negative impact on income and the accumulation of wealth into older age, there is some evidence that having difficulties with ADLs in later life is inversely associated with income poverty, perhaps because of the receipt of disability benefits.¹⁵

Including disability benefits, paid in recognition of the extra cost of disability, in 2013/14, 27 per cent of people of all ages in families where someone is disabled were in poverty, compared with 19 per cent of those in families where no one is disabled. If disability benefits are excluded, this increases the poverty rate among people in families with a disabled person by four percentage points, to 31 per cent. The proportion of people living in poverty, after housing costs, tends to fall throughout 'working' life. In 2014/15 it was 12% at age 65-74, but then increases again, reaching 21% by age 85+. This may, in part, be related to increased levels of disability in older age. ¹⁶

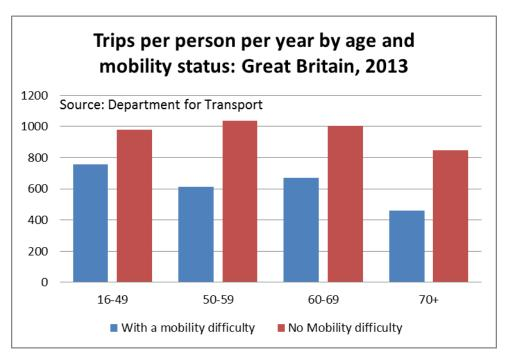


Figure 7

12

¹² Hancock R and Pudney S (2013) Assessing the distributional impact of reforms to disability benefits for older people in the UK: implications of alternative measures of income and disability costs, Ageing and Society

Morciano M, Hancock R and Pudney S (2015) Disability Costs and Equivalence Scales in the Older Population in Great Britain, The Review of Income and Wealth 61(3) 494–514

Wood C and Grant E (2010) Counting the cost, Demos

¹⁵ Emmerson C and Muriel A (2008) Financial resources and well-being In Banks et al, Living in the 21st century:

Older people in England

¹⁶ Shale J et al; DWP (2016) *Households Below Average Income (HBAI),* Department for Work and Pensions, United Kingdom, 2016



Neighbourhoods, communities and transport

A major problem associated with disability in older age is the greater difficulty in maintaining social networks and carrying out day to day tasks, such as shopping, because of the inadequate availability of accessible transport.

Disability has an effect on the use of transport at all ages but causes a proportionately greater reduction in the number of trips taken (45%) in older age. ¹⁷ [Figure 7]

Accessible transport is key to maintaining wellbeing and social and physical health in older age.¹⁸ London, is probably the best location in the UK for frequent and accessible transport, with the 'freedom pass' allowing free access for older people to all forms of public transport, and local authority taxi cards providing subsidised access to taxis for disabled older people, but even here, there is a severe fall in the use of transport facilities by individuals as they grow older [Figure 10].

Table 2 Percentage of adults experiencing at least one barrier to transport use 17

Mode of Travel	Adults with an impairment	Adults with no impairment
Long-distance buses	38%	23%
Local trains	31%	16%
Long distance trains	32%	18%
The Underground	36%	23%
Local buses	34%	21%
Motor vehicle	27%	14%
Taxi / Minicab	24%	14%

All new trains and buses are built to high accessibility standards and all older stock will have to be compliant by 2020¹⁹ but a high proportion of disabled people report at least one barrier to using all forms of transport. ¹⁷ [Table 2] The forms of transports with least accessibility problems are private cars and taxis [Table 2], and these show the smallest difference between a person with and without a disability so, unsurprisingly, the proportion of journeys made by these means (as passengers) increases for the oldest age groups. [Figure 8]

This, in turn emphasises the continued importance of taxi card schemes for disabled older people.

¹⁷ Mackett R (2014) Overcoming the barriers to access for older people, Age Action Alliance and Centre for Transport Studies, University College London

¹⁸ Holley-Moore G and Creighton H (2015) *The future of transport in an ageing Society,* ILC-UK

¹⁹ Childs C and Griffiths M (2013) *Accessing Public Transport*, Parliamentary office of Science and Technology - Postnote



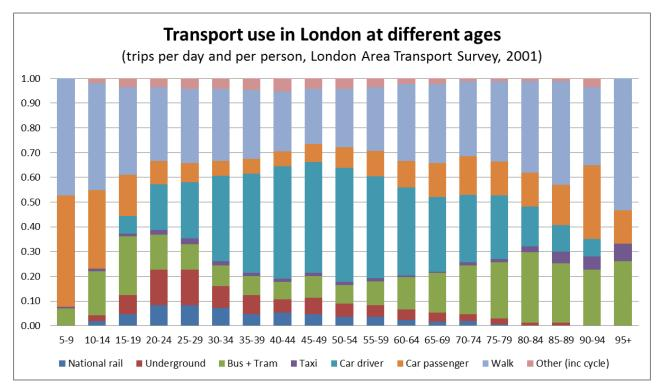


Figure 8

Access to transport is a particular issue for older disabled people in rural areas. The main reasons that older people, aged over 65, do not use public transport are that it is not convenient, does not go where they want or that their health prevents them.¹⁸ In rural areas, for older people, having a poor or absent service becomes relatively more important than mobility and health issues in preventing public transport use. ¹⁸ [Figure 9] In rural areas, the absence of good public transport means that the availability of subsidised taxi travel for disabled older people gains increased importance.

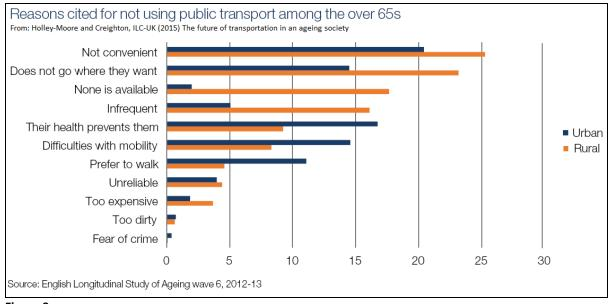


Figure 9



London residents' trip rates (average day, seven day week) by mode and age, 2011.

Source: Strategic Analysis TfL Planning, 2014

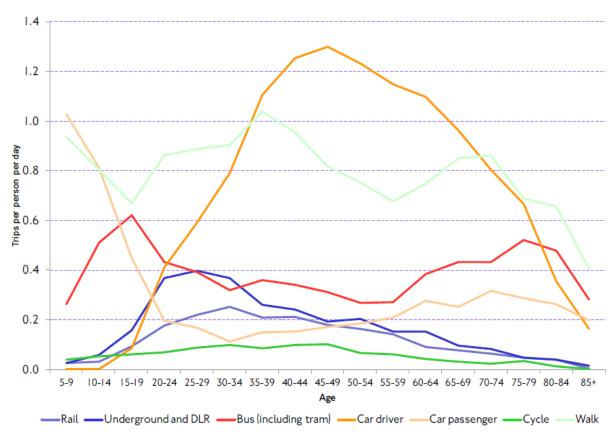


Figure 10

Health and social care

Older disabled people are the heaviest users of local authority social services and are therefore the people most affected by UK government austerity measures implemented since 2008.²⁰ It is estimated that between 2007/8 and 2012, a quarter of a million fewer older people were actually receiving local authority social services and this was one third of a million fewer than would have been expected to have been receiving services given population changes.²¹

Overall older people (aged 65+) in England are much more likely to receive disability benefits (13%) than local authority care (2.5%). For the most disabled one fifth of the older population 43% receive disability benefits while just 11% receive local authority care. Despite this only one half (55%) of older people receiving local authority care also receive a disability benefit.²²

²⁰ Ginn, J. (2013). *Austerity and Inequality. Exploring the Impact of Cuts in the UK by Gender and Age*. Research on Ageing and Social Policy, 1(1), 28-53.

²¹ Fernandez, Snell and Wistow (2013) *Changes in the Patterns of Social Care Provision in England: 2005/6 to 2012/13*, PSSRU

²² Hancock R, Morciano M and Pudney S (2014) *Publicly-funded social care and disability benefits in ELSA Wave* 6: Early findings



Mental health issues

Older people with mental health problems face a number of issues. There is evidence of under and late diagnosis of both dementia and depression by General Practitioners and for those in need of mental health services, in many regions mental health services for older people are organised separately and patients may not receive the same level of service as that available for younger adults. Organising separate mental health services for older people is not inherently age-discriminatory but may be if these services are under-resourced.²³

Individuals with learning difficulties / intellectual disability have a higher prevalence of health problems and, with a median age of death 25 years younger than the general population, are less likely to live into older age. None-the-less increasing numbers are doing so and may continue to experience inequalities in accessing health care and to die from preventable causes, possibly as a result of institutional discrimination within health services.²⁴

Since the 1970s there has been an increased awareness of a link between learning disability and early-onset dementia, raising issues for continued care provision and ageing in place. One third of all people with a learning disability living at home, in the UK, are cared for by relative who is aged over seventy.²⁵

Housing

Table 3 Characteristics of older person households containing someone who is sick or disabled compared with other older person households²⁶

	Sick or disabled older person households	Other older person households
Live in social rented housing	26%	13%
Live in owner-occupied housing	69%	81%
Live in a flat	19%	14%
Live in a bungalow	12%	16%
Live in a detached house	14%	22%

Source: English Housing Survey 2008-2010 and English House Condition Survey 2006-2009

Older households with a disabled person are more likely to occupy a bungalow or flat and less likely to occupy a detached house. An older household with a disabled person is twice as likely as an older household without a disabled person to live in social rented accommodation.²⁶ [Table 3]

²³ Lievesley N et al (2009) Ageism and age discrimination in mental health care in the United Kingdom, Centre for Policy on Ageing

Ali A, Scior K, Ratti V, Strydom A, King M, Hassiotis A (2013) *Discrimination and Other Barriers to Accessing Health Care: Perspectives of Patients with Mild and Moderate Intellectual Disability and Their Carers.*

²⁵ Watchman K (2014) *Reducing marginalisation in people with a learning disability and dementia:*, Australian Journal of Dementia Care (2)26 31-33

²⁶ Pannell, Aldridge and Kenway (2012) *Market assessment of housing options for older people*, Shelter and the Joseph Rowntree Foundation



English Housing Survey data reveals that, In 2011-12, of the 3.3 million older households in England with a disabled person, 1.2 million (37%) had accessible housing needs. Of these, 12% had an unmet need. 27

-

²⁷ Provan, Burchardt and Suh (2016) No Place Like an Accessible Home: Quality of life and opportunity for disabled people with accessible housing needs, CASE (LSE)



References and further readings

Age Concern England - ACE (2006) Age Concern's response to Consultation by the Disability Rights Commission on the definition of disability: summary, London: Age Concern England - ACE (April): 2 pp (Policy Response - summary, ref: 0906(S))

Aiden H and McCarthy A (2014) Current attitudes towards disabled people, London: Scope

Ali A, Scior K, Ratti V, Strydom A, King M and Hassiotis A (2013) Discrimination and Other Barriers to Accessing Health Care: Perspectives of Patients with Mild and Moderate Intellectual Disability and Their Carers., *PLoS ONE* 8 (8)

Amy Whitelock (2009) Safeguarding in mental health: towards a rights-based approach, *The Journal of Adult Protection* 11 (4): 30-42

Anderson D (2011) Age discrimination in mental health services needs to be understood, *The Psychiatrist* 25 (1): 1-4

Bajekal M, Harries T, Breman R and Woodfield K (2004) *Review of Disability Estimates and Definitions*, National Centre for Social Research on behalf of the Department for Work

Banks J (et al) (2010) Financial circumstances, health and well-being of the older population in England. The 2008 English Longitudinal Study of Ageing, London: The Institute for Fiscal Studies

Baumberg B, Jones M and Wass V (2015) Disability prevalence and disability-related employment gaps in the UK 1998–2012: Different trends in different surveys?, *Social Science & Medicine* 141 (September): 72-81

Beecham J, Knapp M, Fernández J-L (et al); Personal Social Services Research Unit - PSSRU, London School of Economics and Political Science - LSE; Centre for Social Carework Research, University of Wales, Swansea; Centre for the Economics of Mental Health, Institute of Psychiatry, King's College London (2008) *Age discrimination in mental health services*, Canterbury: PSSRU, University of Kent (May)

Bell D and Heitmüller A (2005) *The Disability Discrimination Act in the UK : Helping or Hindering Employment Amongst the Disabled*, IZA Discussion paper series, No. 1476

Berthoud R (2011) *Trends in the Employment of Disabled People in Britain*, Institute for Social and Economic Research, University of Essex

Bigby C (2004) Ageing with a lifelong disability: a guide to practice, program and policy issues for human services professionals, London: Jessica Kingsley

Bjelland M J, Bruyère S M, von Schrader S, Houtenville A J, Ruiz-Quintanilla A and Webber D A (2010) Age and Disability Employment Discrimination: Occupational Rehabilitation Implications, *Journal of Occupational Rehabilitation* 20 (4): 456-471



Bowen M E and Gonzalez H M (2008) Racial/ethnic differences in the relationship between the use of health care services and functional disability: the Health and Retirement Study (1992-2004), *The Gerontologist* 48 (5): 659-667

Caldwell K (2010) We Exist: Intersectional In/Visibility In Bisexuality & Disability, *Disability Studies Quarterly* 30 (3/4)

Childs C and Griffiths M (2013) *Accessing Public Transport*, Parliamentary office of Science and Technology - Postnote

Cichy K E, Li J, McMahon B T and Rumrill P D (2015) The workplace discrimination experiences of older workers with disabilities: Results from the national EEOC ADA research project, *Journal of Vocational Rehabilitation* 43 (2): 137

Clark A et al *Ageism and age discrimination in social care in the United Kingdom*, Centre for Policy on Ageing

Das-Munshi J, Becares L, Dewey M E (et al) (2010) Understanding the effect of ethnic density on mental health: multi-level investigation of survey data from England, *British Medical Journal* 341 (7778): 871

de Mendonça Lima C A, Levav I, Jacobsson L (et al) (2003) Stigma and discrimination against older people with mental disorders in Europe, *International Journal of Geriatric Psychiatry* 18 (8): 679-682

Department for Work and Pensions (DWP) (2013) A survey of disabled working age benefit claimants,

Department for Work and Pensions (DWP) (2013) Fulfilling Potential: Building a deeper understanding of disability in the UK today,

Department for Work and Pensions (DWP) (2014) Fuller Working Lives — Background evidence,

Department of Health - DoH (1999) *Implementation of further provisions under Part III of the Disability Discrimination Act 1995: implications for social services authorities*, London: Department of Health (12 July)

Disability Rights Commission - DRC; Skill; Learning and Skills Network (LSN) (2007) Understanding the Disability Discrimination Act: a guide for colleges, universities and adult community learning providers in Great Britain, London: Disability Rights Commission - DRC

Emerson E and Hatton C (2008) *People with Learning Disabilities in England*, CeDR Research Report

Emmerson C and Muriel A (2008) Financial resources and well-being In Banks et al, Living in the 21st century: Older people in England,



Falkingham J, Evandrou M, McGowan T, Bell D and Bowes A (2010) *Demographic issues, projections and trends: Older people with high support needs in the UK*,

Fawcett B and Reynolds J (2010) Mental health and older women: the challenges for social perspectives and community capacity building, *British Journal of Social Work* 40 (5): 1488-1502

Fernandez J-L, Snell T and Wistow G (2013) *Changes in the Patterns of Social Care Provision in England: 2005/6 to 2012/13*, Canterbury and London: Personal Social Services Research Unit (PSSRU)

Fuller-Thomson E, Nuru-Jeter A and Guralnik J M (2009) Black-white disparities in disability among older Americans, *Journal of Aging and Health* 21 (5): 677-698

Gale C R, Cooper C and Sayer A A (2015) Prevalence of frailty and disability: findings from the English Longitudinal Study of Ageing, *Age and Ageing* 44: 162-165

Gannon B and Munley M (2009) Age and disability: Explaining the wage differential, *Social Science & Medicine* 69 (1): 47-55

Garwood S (2010) A better life for older people with high support needs in housing with care, York: Joseph Rowntree Foundation

Ginn J (2013) Austerity and Inequality. Exploring the Impact of Cuts in the UK by Gender and Age, *Research on Ageing and Social Policy* 1 (1): 28-53

Glendinning C (2008) Increasing choice and control for older and disabled people: a critical review of new developments in England, *Social Policy & Administration* 42 (5): 451-469

Graham N, Lindesay J, Katona C (et al); Old Age Psychiatry Section, World Psychiatric Association - WPA; World Health Organization - WHO (2003) Reducing stigma and discrimination against older people with mental disorders: a technical consensus statement, *International Journal of Geriatric Psychiatry* 18 (8): 670-678

Habinteg and Papworth Thust (2016) The hidden housing market: A new perspective on the market,

Hancock R and Pudney S (2014) Assessing the distributional impact of reforms to disability benefits for older people in the UK: implications of alternative measures of income and disability costs, *Ageing & Society* 34 (2 - February): 232-257

Hancock R, Morciano M and Pudney S (2016) *Disability and poverty in later life*, York: Joseph Rowntree Foundation

Hancock R, Morciano M and Pudney S (2014) *Publicly-funded social care and disability benefits in ELSA Wave 6: Early findings*,

HM Government; Mental Health Division, Department of Health (2009) *New horizons: a shared vision for mental health*, London: Mental Health Division, Department of Health



Holland A J (2000) Ageing and learning disability, *The British Journal of Psychiatry* 176 (1): 26-31

Holley-Moore G and Creighton H (2015) *The future of transport in an ageing Society*, ILC-UK

Hosseinpoor A R, Williams J S, Jann B, Kowal P, Officer A, Posarac A and Chatterji S (2012) Social determinants of sex differences in disability among older adults: a multi-country decomposition analysis using the World Health Survey, *International Journal for Equity in Health* 11 (52)

Jagger C, Matthews R, King D et al (2009) Calibrating disability measures across British national surveys, MAP 2030

Jeznach A, Tuokko H A and Garcia-Barrera M A (2015) Findings on advance care plans among cognitively impaired older adults, Cambridge University Press *Canadian Journal on Aging* 34 (2 - June): 165-175

Jimenez D E, Bartels S J, Cardenas V and Alegría M (2013) Stigmatizing attitudes toward mental illness among racial/ethnic older adults in primary care, Wiley Blackwell *International Journal of Geriatric Psychiatry* 28 (10 - October): 1061-1068

Jones M K, Latreille P L and Sloane P J (2006) Disability and work: a review of the British evidence,

Kane R L, Priester R and Neumann D (2007) Does disparity in the way disabled older adults are treated imply ageism?, *The Gerontologist* 47 (3): 271-279

Katz J, Holland C, Peace S and Taylor E (edited by Blood I) (2011) A Better Life: What older people with high support needs value, Joseph Rowntree Foundation

Kelley-Moore J A and Ferraro K F (2004) The black/white disability gap: persistent inequality in later life?, *Journals of Gerontology: Series B, Psychological Sciences and Social Sciences* 59B (1): S34-S43

King N and Pannell J (2010) Access and diversity in housing with care In Garwood S A better life for older people with high support needs in housing with care, p 46-77,

Lee M, Crown J (chairman); UK Inquiry into Mental Health and Well-being in Later Life (MHILLI), Age Concern England - ACE; Mental Health Foundation (2007) *Improving services and support for older people with mental health problems: the second report from the UK Inquiry into Mental Health and Well-being in Later Life*, London: Age Concern England: 119 pp

Lievesley N, Hayes R, Jones K, Clark A and Crosby G; Centre for Policy on Ageing (2009) *Ageism and age discrimination in mental health care in the United Kingdom: A review from the literature.*



Lishman G (2007) How bias starts at 65: [age discrimination in mental health services for older people], *Community Care* 1688: 30-31

Mackett R (2014) Overcoming the barriers to access for older people, Age Action Alliance and Centre for Transport Studies,

Manthorpe J (2009) Mental health in later life: better outcomes through wise commissioning, Pavilion *Journal of Integrated Care*, vol 17, issue 5 17 (5): 15-22

McMullin J A and Shuey K M (2006) Ageing, disability and workplace accommodations, *Ageing and Society* 26 (6): 831-847

Meager N and Hill D (2005) *The Labour Market Participation and Employment of Disabled People in the UK*,

Mendes de Leon C F, Barnes L L, Bienias J L (et al) (2005) Racial disparities in disability recent evidence from self-reported and performance-based disability measures in a population-based study of older adults, *Journals of Gerontology: Series B, Psychological Sciences and Social Sciences* 60B (5): S263-S271

Milne A (2010) The 'D' word: Reflections on the relationship between stigma, discrimination and dementia, *Journal of Mental Health* 19 (3): 227-233

Mind (2005) Access all ages - Mind's Access all ages campaign: mental health needs in later life must be met, not marginalised, London: Mind: 25 pp

Minister for Disabled People; Disability on the Agenda (1995) *A brief guide to the Disability Discrimination Act*, London: Disability on the Agenda

Minister for Disabled People; Disability on the Agenda (1996) *Disability Discrimination Act information pack*, London: Issued on behalf of the Minister for Disabled People (April)

Molloy D, Knight T and Woodfield K (2003) Diversity in disability: Exploring the interactions between disability, ethnicity, age, gender and sexuality, Department for Work and Pensions - Research Report No 188

Molloy D, Knight T and Woodfield K; National Centre for Social Research - NCSR; Department for Work and Pensions - DWP (2003) *Diversity in disability: exploring the interactions between disability, ethnicity, age, gender and sexuality: a report of research carried out by the National Centre for Social Research on behalf of the Department for Work and Pensions*, Leeds: Corporate Document Services

Morciano M, Hancock R and Pudney S (2015) Disability Costs and Equivalence Scales in the Older Population in Great Britain, *The Review of Income and Wealth* 61 (3): 494-514

Musselwhite C, Holland C and Walker I *The role of transport and mobility in the health of older people*,



Myers F, Woodhouse A, Whitehead I (et al); Social Research, Scottish Executive; Rethink; Institute of Psychiatry, King's College London (2009) Evaluation of 'see me' - the national Scottish campaign against stigma and discrimination associated with mental ill-health, Edinburgh: Scottish Executive Social Research *Health and Community Care Research Findings, no 73*

Neumark D, Song-McLaughlin J and Button P (2015) Does Protecting Older Workers from Discrimination Make it Harder to Get Hired? Revised with Additional Analysis of Sipp Data and Appendix of Disability Laws, http://ssrn.com/abstract=2573115

Ottmann G and Maragoudaki M (2015) Fostering resilience later in life: a narrative approach involving people facing disabling circumstances, carers and members of minority groups, Cambridge University Press *Ageing and Society* 35 (10 - November): 2071-2099

Pagán R (2009) Part-time work among older workers with disabilities in Europe., *Public Health* 123 (5): 378-383

Pannell P, Aldridge H and Kenway P; New Policy Institute (2012) *Market assessment of housing options for older people*, Shelter and the Joseph Rowntree Foundation

Peel N M, Chan K W and Hubbard R L (2015) Outcomes of cognitively impaired older people in transition care, Wiley *Australasian Journal on Ageing* 34 (1 - March): 53-57

Pfefer E Disability and employment: a social model study of the employment experiences of disabled people in Great Britain, with a focus on mental illness, London: TUC

Popa M A, Branch L G and Andel R (2008) The White-Black disability gap revisited: does an incident heart attack change this gap?, *Journals of Gerontology: Series A, Biological Sciences and Medical Sciences* 63A (4): 420-425

Provan B, Burchardt T and Suh E (2016) *No Place Like an Accessible Home: Quality of life and opportunity for disabled people with accessible housing needs*, Centre for Analysis of Social Exclusion, London School of Economics and Political Science

Riach K and Loretto W (2009) Identity work and the 'unemployed' worker: Age, disability and the lived experience of the older unemployed, *Work Employment and Society* 23 (1): 102-119

Rigg J; ESRC Centre for Analysis of Social Exclusion - CASE, Suntory-Toyota International Centres for Economics and Related Disciplines - STICERD, London School of Economics and Political Science (2005) *Labour market disadvantage amongst disabled people: a longitudinal perspective (CASEpaper 103)*, London: STICERD

Rogers S E, Thrasher A D, Miao Y, Boscardin W J and Smith A K (2015) Discrimination in Healthcare Settings is Associated with Disability in Older Adults: Health and Retirement Study, 2008–2012, *Journal of General Internal Medicine* 30 (10): 1413-1420



Samsi K, Abley C, Campbell S (et al) (2014) Negotiating a labyrinth: experiences of assessment and diagnostic journey in cognitive impairment and dementia, Wiley Blackwell *International Journal of Geriatric Psychiatry* 29 (1 - January): 58-67

Samuel M (ed) (2010) Forty years on from the Disability Act: special report, *Community Care* 1818 : 22-26

Samuels A (1996) The Disability Discrimination Act 1995: the impact upon older folk, *EAGLE Journal* 4 (4): 4-9

Schmöcker J-D, Quddus M A, Noland R B and Bell M G H (2006) *Mode Choice of older and disabled people: A case study of shopping trips in London*, Centre for Transport Studies; Dept. of Civil and Environmental Engineering

Shah R and Giannasi P (eds) (2015) *Tackling disability discrimination and disability hate crime*, London: Jessica Kingsley Publishers

Shale J et al (DWP) (2016) *Households Below Average Income: An analysis of the income distribution 1994/95 – 2013/14*, Department for Work and Pensions (DWP)

Sharif B, Garner R, Sanmartin C, Flanagan W M, Hennessy D and Marshall D A (2016) Risk of work loss due to illness or disability in patients with osteoarthritis: a population-based cohort study, doi: 10.1093/rheumatology/kev428 *Rheumatology*

Social Exclusion Unit, Office of the Deputy Prime Minister - ODPM (2004) *Mental health and social exclusion*, London: Office of the Deputy Prime Minister - ODPM (June)

The Institute of Engineering and Technology and ITS(UK) (2015) *Meeting the needs of older and disabled travellers*,

Thomas Pocklington Trust and Habinteg Housing Association (2008) *Housing for People with Sight Loss – A Thomas Pocklington Trust Design Guide*, BRE Press

Wahrendorf M, Reinhardt J D and Siegrist J (2013) Relationships of disability with age among adults aged 50 to 85, San Francisco: PLOS *PLOS One* 8 (8): 10 pp

Ward C (2012) *BILD Factsheet: Older people with a learning disability*, British Institute of Learning Disabilities,

Ward C; Joseph Rowntree Foundation - JRF (2012) *Perspectives on ageing with a learning disability*, York: Joseph Rowntree Foundation - JRF: 12 pp (Perspectives)

Ward R and Bytheway B (eds); Centre for Policy on Ageing - CPA; Centre for Ageing and Biographical Studies (CABS), Open University (2008) *Researching age and multiple discrimination: The representation of older people in ageing research series, no 8*, London: Centre for Policy on Ageing

Watchman K (2012) People with a learning disability and dementia: reducing marginalisation, Hawker Publications *Journal of Dementia Care* 20 (5): 34-38



Watchman K (2014) Reducing marginalisation in people with a learning disability and dementia., *Australian Journal of Dementia Care* 2 (26): 31-33

Wheaton F V and Crimmins E M (2016) Female disability disadvantage: a global perspective on sex differences in physical function and disability, Cambridge University Press *Ageing* and *Society*, vol 36, no 6 36 (6 - July): 1136-1156

White C and Edgar G (2010) Inequalities in disability-free life expectancy by social class and area type: England, 2001-03, *Health Statistics Quarterly*, no 45 45: 57-80

Williams J (1997) The Disability Discrimination Act 1995, BASEline 65 (November): 24-28

Wood C and Grant E Counting the cost, Demos

Zarb G and Oliver M (1993) Ageing with a disability. What do they expect after all these years?, University of Greenwich